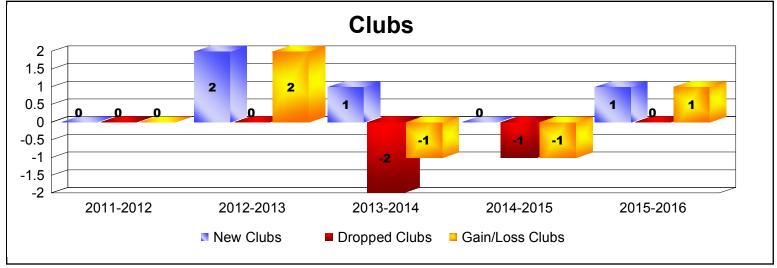
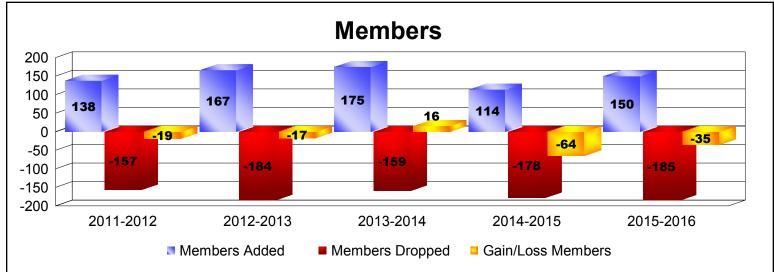
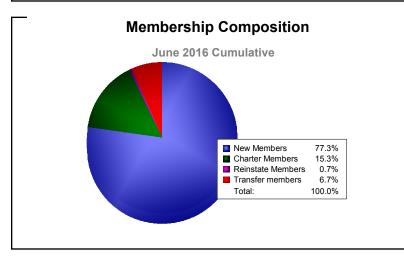
District 103 C

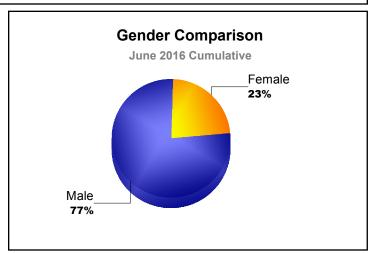
As of June 2016 Cumulative

Year	New Clubs	Dropped Clubs	Gain/ Loss Clubs	New Members	Charter Members	Reinstate Members	Transfer Members	Total Member Added	Total Members Dropped	Gain/ Loss Members
2011-2012	0	0	0	125	0	3	10	138	-157	-19
2012-2013	2	0	2	96	44	14	13	167	-184	-17
2013-2014	1	-2	-1	134	20	6	15	175	-159	16
2014-2015	0	-1	-1	92	0	7	15	114	-178	-64
2015-2016	1	0	1	116	23	1	10	150	-185	-35
Average	1	-1	0	113	17	6	13	149	-173	-24









MBR0065 Page 1 of 1 9/15/2016 10:42:17AM